



Ĵ	
	<u>(</u>

•




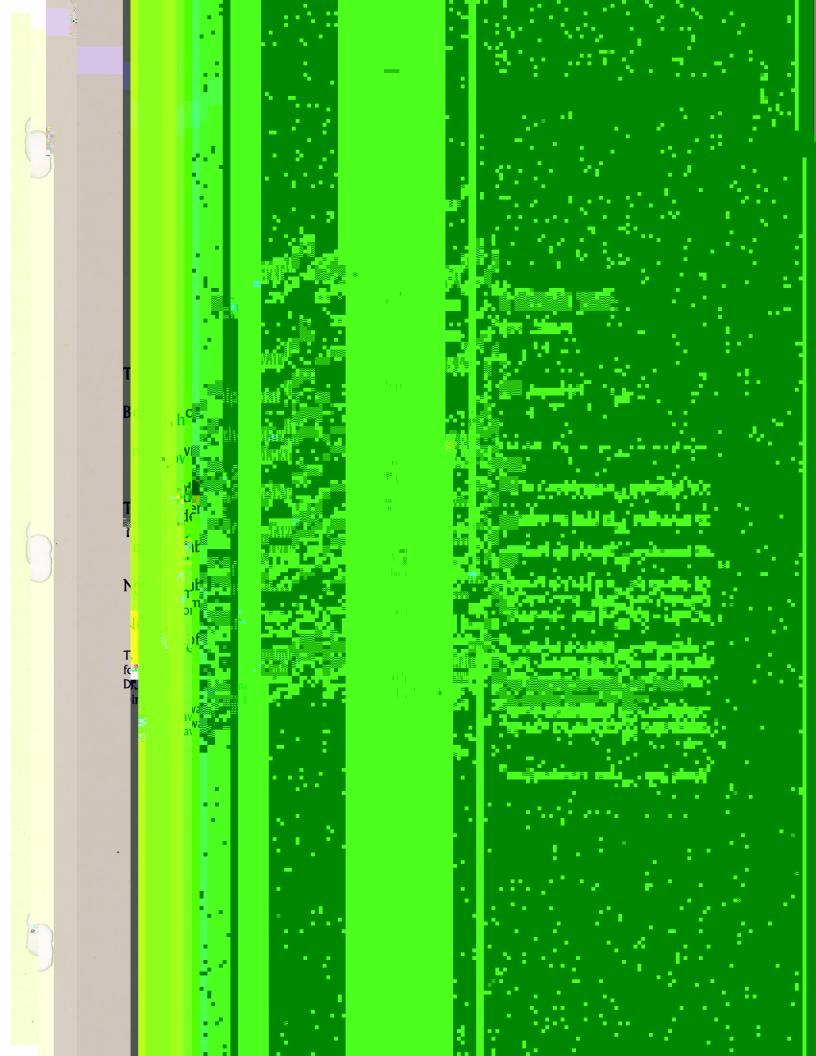
opt 12. men img emp <u>ADJ</u>	10. the The 11, and opt	se Bal 9. Co go Di an	wi 8. ad ma pe;	ye 7. ha wi	6. st re co ye	<u>CS</u> Se Pa
					:	




September 1995 Computer Bid Summary by Vendor

	Configuration	Computer Depot	L & K Micro	A-1 Laser	Pacific Computer	Micron	Computerland	Amdex	
	PRICE PER SYSTEM								
<u>ሎ</u> ሥ	100 DV 00 0mb DAM	4 64 405 00	** *** **	- / • • • • •	• / •••	- ·· -- -	<u> </u>		
1									
ـــــــــــــــــــــــــــــــــــــ									
1									
, 11-									
_	¥*								
,									
, , , ,									
₩- ,									
*									
)									
▲ :									
									4









English 0 A Policy											
Engl students early dra finally f work shou Outcomes required i pass the assessmen	 -								-		
The Exit 1											
Your on by your exit essay skills. fifteen (completed. the writin read and e your instr (P) or not											
Your Teach											
If ye mastered t handing i recommend handed in your instr course. essay to d be given a essay. Th done all t											
The Decisi											
For the Faculty will the instruct review your work you pr the writing		,						· · · · ·			
						-	1 I 	⊾ •∎_•		-	•


	, 				
					ş
				 ↓ ↓	
					<u></u>
	and [Evaluation of Unicomes	Assessment Fild NP		
· · · · ·		P	NP	NC)	
)	and Instructor determines	P	NP	NC)	
	and Instructor determines	P	NP		
) 	and Instructor determines	P	NP		

	To: <i>C</i> Fròm: Date: Re: <u>Q</u>					
·	John a Falls C portior There					
\bigcirc	Comm shares cover t for sale					
	The Fi, the Ca, buying indicat availab to \$24,					L
	Consid.			1 	- -	
\bigcirc						-

	\bigcirc						
			[]S! Credit ∉	nrnllmont. En		~~~ <u> </u>	
/			-				;
`							
·							
.t 							
L							
•							
	<u> </u>	Fall 1991	Fall 1992	Fall 1993	Fall 1994	E-11 400E	
., <u> </u>		% of F101		1 an 1353	<u> </u>	Fall 1995	Percent Change
) 8 <u></u> 							
		±					
•							
1 1 1 1 1 1 1 1 1 1 1 1 1 1 1 1 1 1 1						1 ^{. –}	
- 42 - 42							
, , _		<u> </u>					
5. 	ι						
1							







CSI Vocational Student Characteristics: Fall 1993 - Fall 1995

		VOCATIO		ISION S	TUDENTS	 5
	Fall	1993	Fall	1994	Fall	1995
	Count	Col %	Count	Col %	Count	Cc
STUDENT EMPLOYMENT STATUS						
Employed less than 35 hrs/wk	225	28.3%	238	33.5%	226	30
Employed more than 34 hrs/wk	267	33.5%	175	24.6%	203	27
Employed as homemaker	20	2.5%	43	6.0%	36	4.
Not employed, seeking work	129	16.2%	130	18.3%	138	18.
Not employed, not seeking work	111	13.9%	92	12.9%	115	15
Missing Data	44	5.5%	33	4.6%	31	4.
HOUSEHOLD STATUS						
Single Parent With Dependents	82	10.3%	123	17.3%	130	17.
Couple With Dependents	161	20.2%	254	35.7%	261	34.
Without Dependents	174	21.9%	262	36.8%	256	34.
Other	47	5.9%	67	9.4%	85	11.
Missing Data	332	41.7%	5	0.7%	17	2.:
NUMBER OF CHILDREN						
No Dependents	72	9.0%	227	31.9%	288	38.
1 Dependent	80	10.1%	108	15.2%	130	17.
2 Dependents	76	9.5%	136	19.1%	129	17.
3 Dependents	51	6.4%	69	9.7%	78	10.
4 or more Dependents	26	3.3%	58	8.2%	56	7.
Missing Data	491	[·] 61.7%	113	15.9%	68	9.1
STUDENT ED OBJECTIVE FOR TERM						
Personal Enrichment	51	6.4%	32	4.5%	56	7.1
Get A Job	67	8.4%	84	11.8%	93 .	12.
Improve Skills For Current Job	125	15.7%	127	17.9%	131	17.
Get A Different Job	41	5.2%	52	7.3%	43	5.1
Earn 1 Year Certificate	43	5.4%	86	12.1%	77	10.
Earn 2 Year Degree (No Transfer)	92	11.6%	233	32.8%	224	29.
Transfer To 4 Year Without CSI Degree	8	1.0%	7	1.0%	9	1.1
Transfer To 4 Year With CSI Degree	38	4.8%	61	8.6%	50	6.:
Other/Unsure	13	1.6%	24	3.4%	46	_ 6.1
Missing Data	318	39.9%	5	0.7%	20	2.
ESTIMATED TIME TO COMPLETE ED OBJECTIVE						
One Semester Or Less	27	3.4%	28	3.9%	26	3.
One Year	66	8.3%	141	19.8%	167	22.
Three Semesters	57	7.2%	105	14.8%	106	14.
Two Years	106	13.3%	152	21.4%	151	20
Three Years	87	10.9%	103	14.5%	84	11
More Than Three Years	133	16.7%	171	24.1%	195	26
Missing Data	320	40.2%	11	1.5%	20	2.1

Ģ



