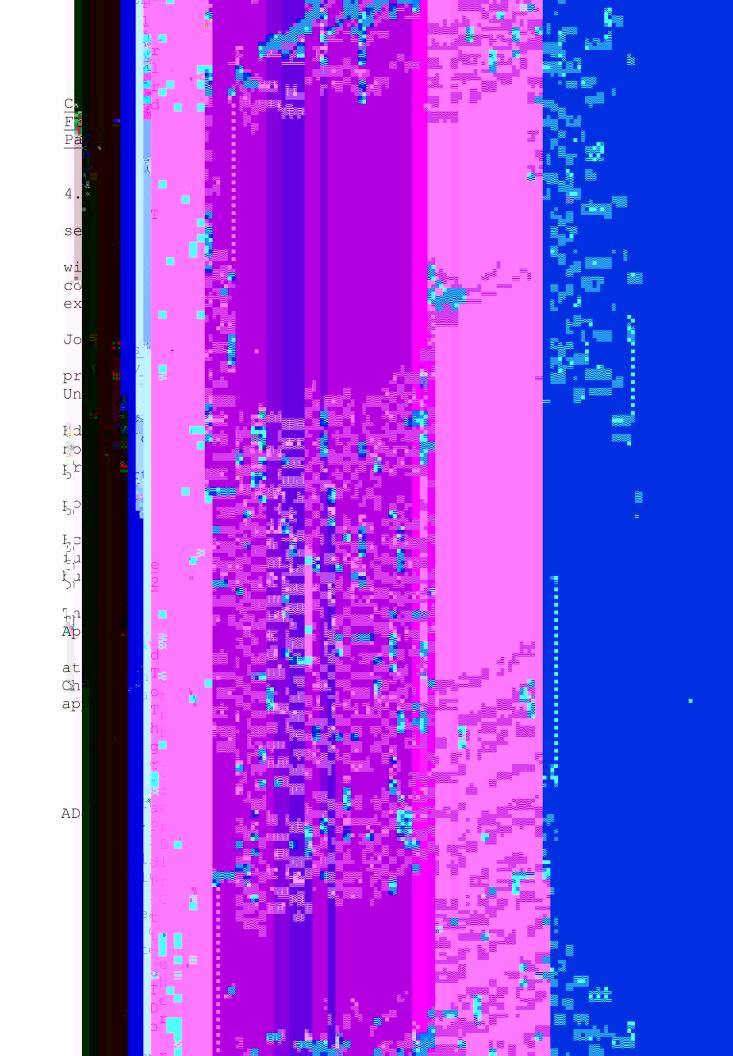


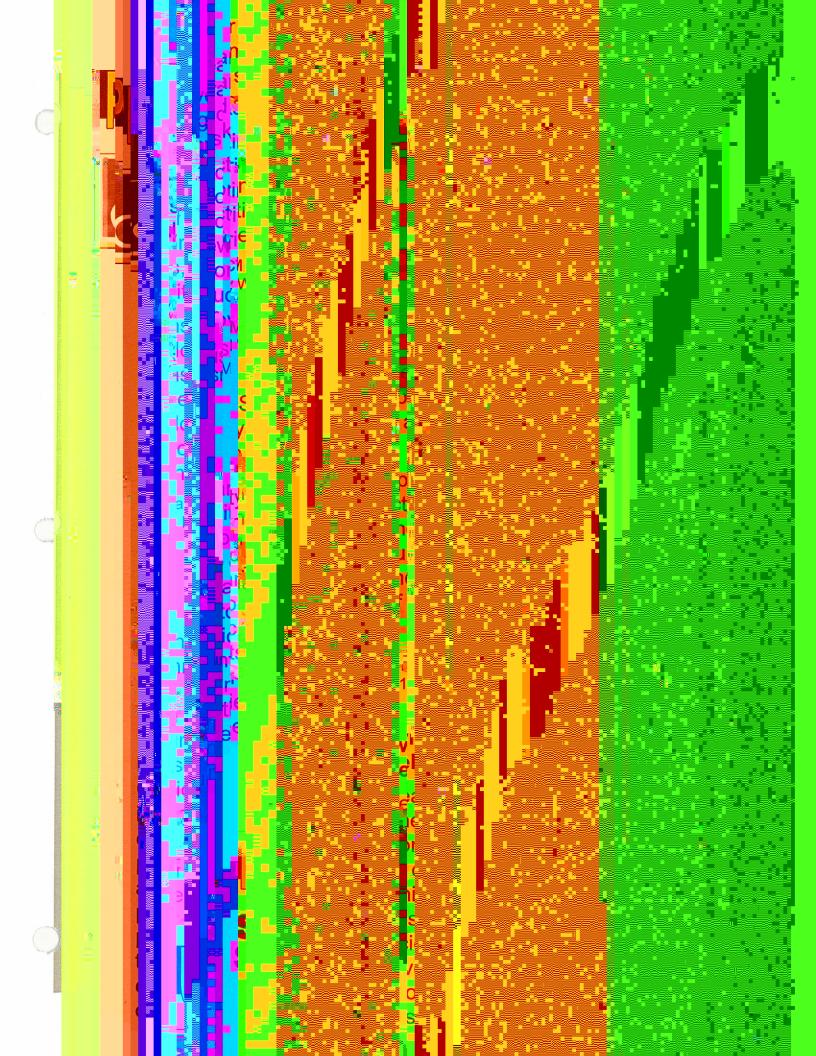



C V F F T TT M2 V	<u> </u>	. · · · · · · · · · · · · · · · · · · ·















HEADST T ACCOUNT #22/ARRA COLA/QI MONTHLY F INCIAL REPORT EMBER 2009





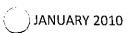
		TOTAL		TOTAL THIS		CASH OUTLAY			PROJECTED	ACTUAL	
6c. OUT OF AREA TRAVEL	APPROVED		MONTH		TO DATE		BALANCE		%	%	
	\$	27,930.00	\$	2,049.15	\$	2,049.15	\$	25,880.85	1.3%	7.3%	
6e. SUPPLIES			. <u>-</u>								
Training Supplies	\$	6,030.00	\$	(692.23)	\$	(692.23)	\$	6,722.23	5.0%	-11.5%	
6g. OTHER	-										
Contracts	\$	=									
Carrent Describeration A	•	15 01 4 00	Φ.	(0.40, 00)	_	(0.10.00)	rts.		† <u> </u>		





HEADSTART AC UNT #22
January 1, 2010 December 31, 2010

MONTHLY FUNCIAL REPORT
SOUTH CENTRAL HEAD START



January 1, 2010 - December	er 31, 2010	Si	OUTH CENTRAL HEAD						
CATEGORY	TOTAL APPROVED	TOTAL THIS	CASH OUTLAY			BALANCE	PROJ	ACTUAL]
CATEGORI	APPROVED	MONTH	TO DATE	BALANCE	REVENUES	OF BUDGET	%	%_	
									—
						<u> </u>	T's		
	74 .								
						••			
¢2=									

